


## Chair of Mobile Business & Multilateral Security

Exercise 4
Business Informatics 2 (PWIN)

Management of IT Projects & Software Engineering

Sascha Löbner, M.Sc. www.m-chair.de



Jenser (Flickr.com)

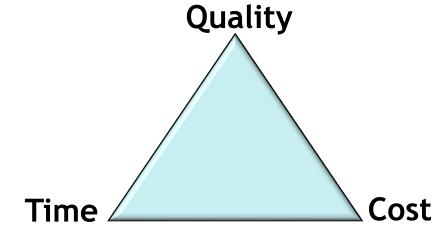




- Exercise 1: IT Project Management
- Exercise 2: IT Project Management
- Exercise 3: Network Plan and Gantt Chart
- Exercise 4: Software Development Process Models



Explain what is meant by "magic triangle of project management".



Requirement Change	Consequences		
Shorter time	Higher costs	Reduced quality or scope	
Reduced costs	More time	Reduced quality or scope	
Higher quality	More time	Higher costs	





- Exercise 1: IT Project Management
- Exercise 2: IT Project Management
- Exercise 3: Network Plan and Gantt Chart
- Exercise 4: Software Development Process Models



What are the "SMART" project objectives? Explain them at the example of the InstaMatch Service.



#### **S**pecific:

 Desired objectives should specify what should be achieved and include some quantitative targeted values for the end product.

#### **M**easurable:

 You should be able to measure whether the objectives have been met or not.

#### Attainable:

 The desired objective must be one that is actually feasible to achieve within the given time and cost parameters.

#### Relevant:

 The desired objective should relate directly to the organisation's business needs and stated mission.

#### Time-bound:

 The boundaries for completion date of the desired objective should be either a specific date or time.



What are the "SMART" project objectives? Explain them at the example of the InstaMatch Service.



#### **S**pecific:

- Improve quality of the personal profile matching
- Reduce calculation time for the personal profile matching

#### Measurable:

- Number of matching requests per performed date
- Reduce calculation time for the personal profile matching

#### Attainable:

- Five matching requests per performed date
- Reduce calculation time for the personal profile matching down to 3ms

#### Relevant:

 Personal profile matching constitutes the core functionality of the InstaMatch system

#### Time-bound:

Objective completion until end of 2024

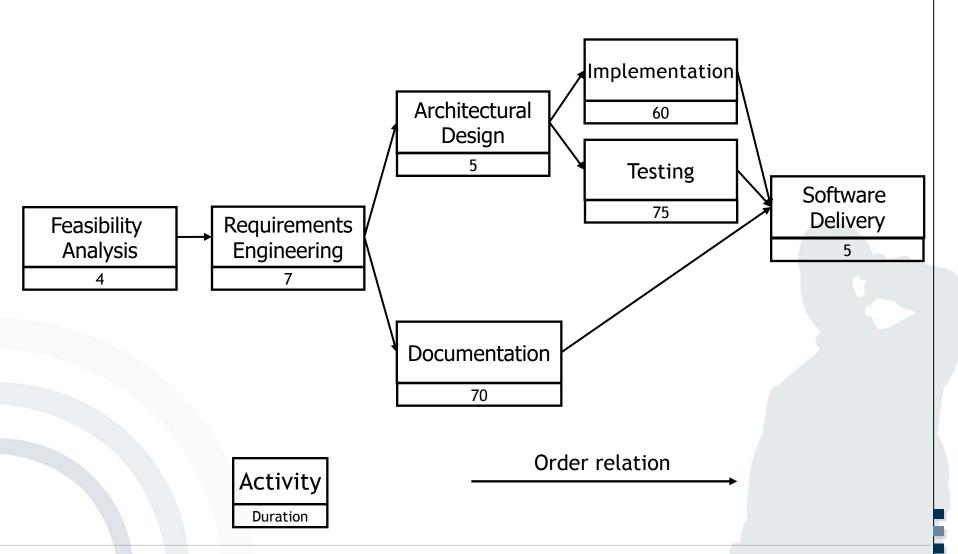




- Exercise 1: IT Project Management
- Exercise 2: IT Project Management
- Exercise 3: Network Plan and Gantt Chart
- Exercise 4: Software Development Process Models



### Excursion: Network Plan





The project manager of a software company wants you to prepare a network plan for an upcoming software development project. His assistant has gathered the activity time estimates and their dependencies shown below.

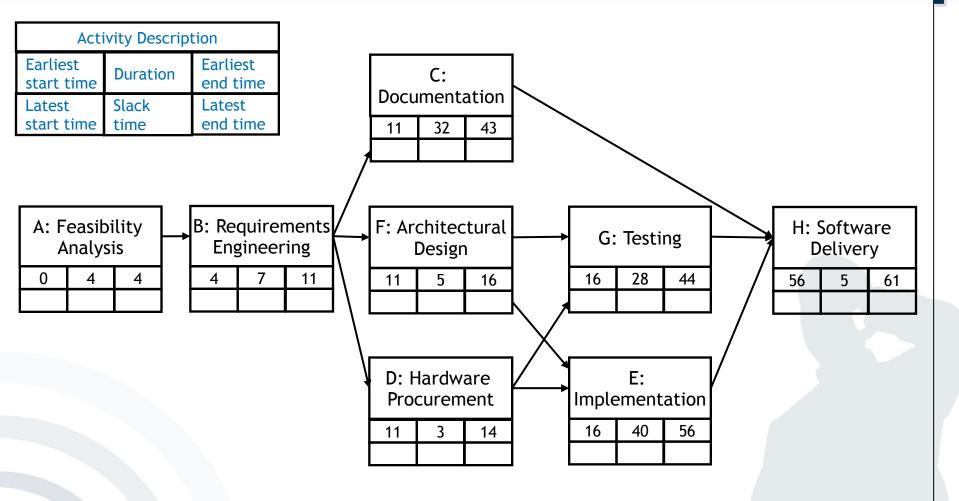
Activity ID	Activity Description	Duration (days)	Preceding Activities
Α	Feasibility Analysis	4	-
В	Requirements Engineering	7	{A}
С	Documentation	32	{B}
D	Hardware Procurement	3	{B}
E	Implementation	40	{D, F}
F	Architectural Design	5	{B}
G	Testing	28	{D, F}
Н	Software Delivery	5	{C, E, G}



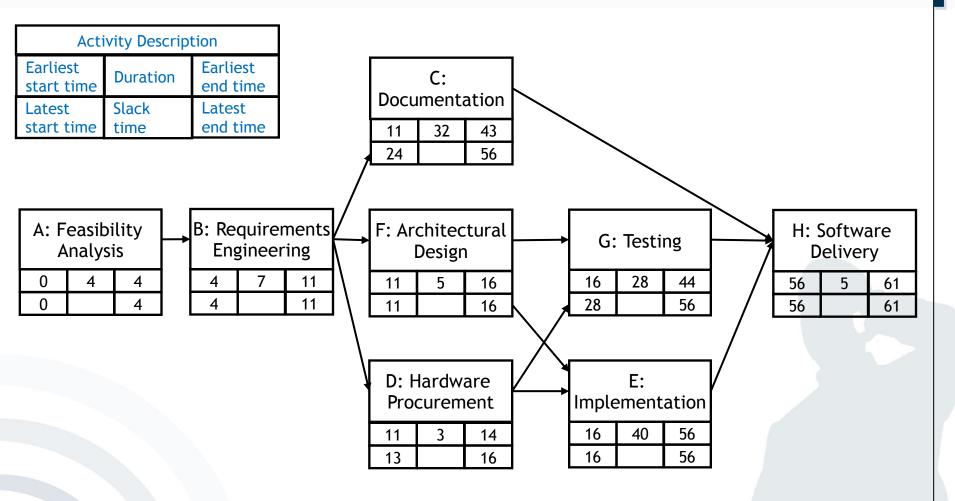
a) Build a network plan according to the following schema and determine the critical path using activity slack calculations. Estimate how long the project will take.

Activity Description				
Earliest start time	Duration	Earliest end time		
Latest start time	Slack time	Latest end time		

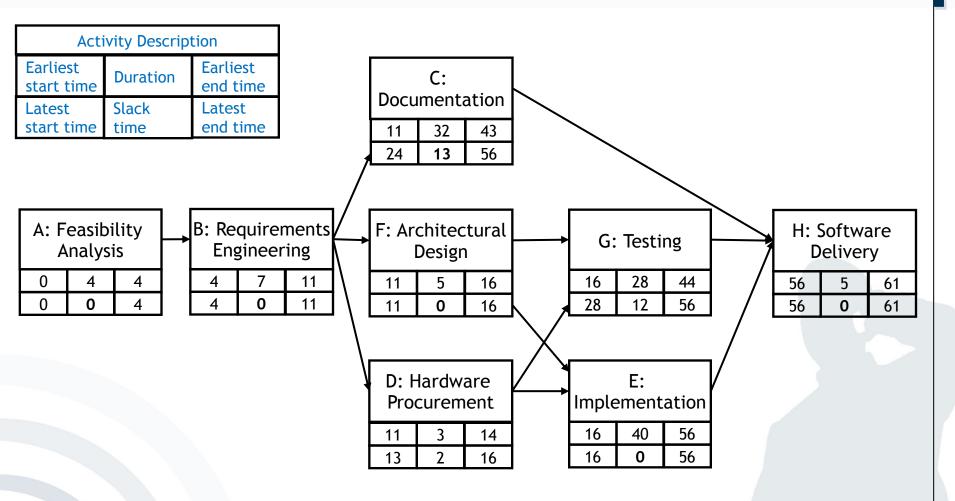




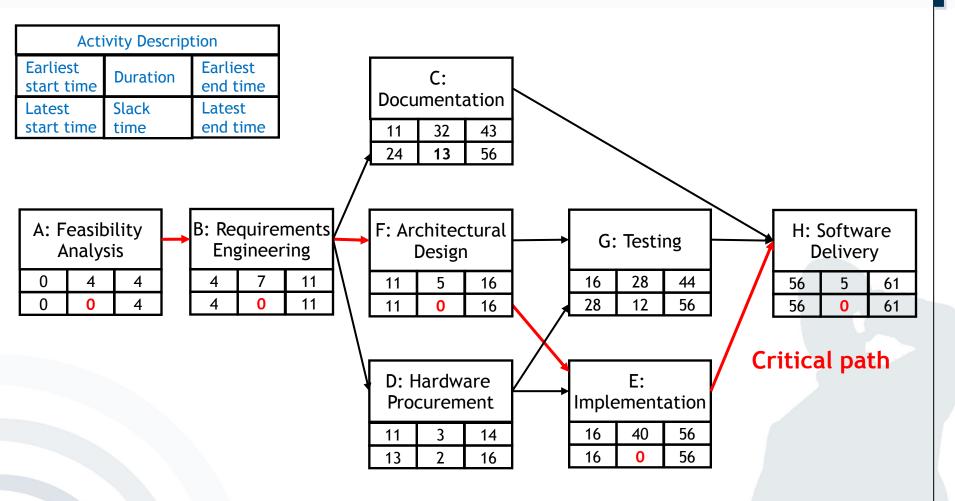






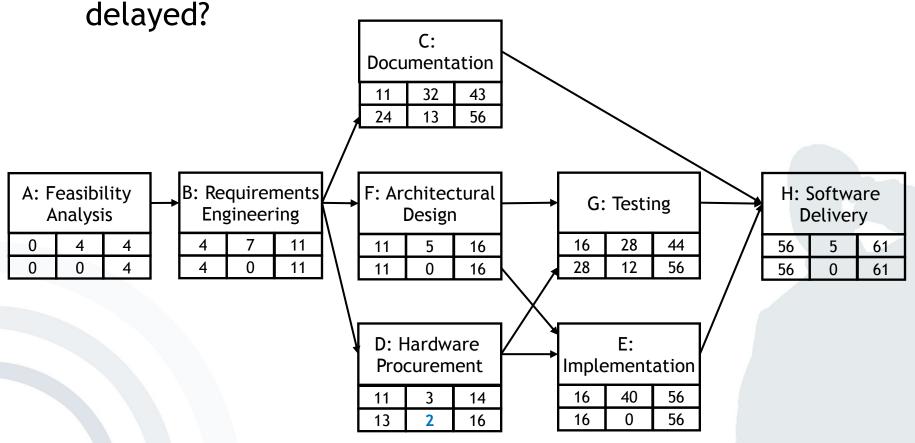








b) How long can activity "D: Hardware Procurement" be

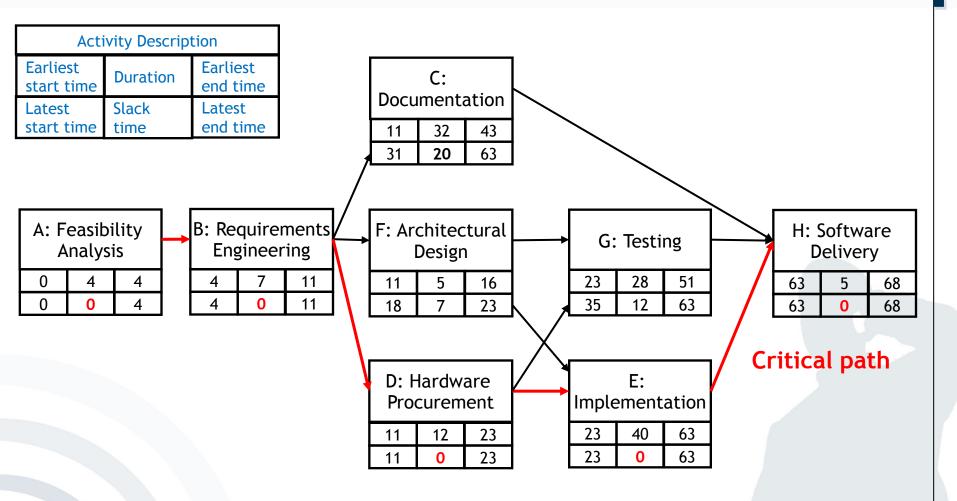




c) Because of some internal problems with the procurement process, the project manager now expects activity D to require 12 days. Rebuild the network plan, highlight the critical path and describe the impact on the project schedule.

Activity ID	Activity Description	Duration (days)	Preceding Activities
Α	Feasibility Analysis	4	-
В	Requirements Engineering	7	{A}
С	Documentation	32	{B}
D	Hardware Procurement	12	{B}
E	Implementation	40	{D, F}
F	Architectural Design	5	{B}
G	Testing	28	{D, F}
Н	Software Delivery	5	{C, E, G}



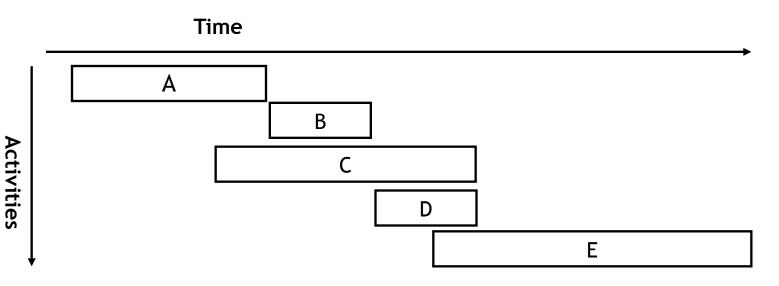


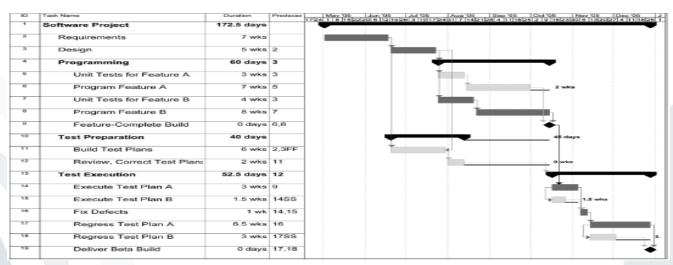


d) The project manager now asks you to develop a Gantt chart based on the updated network plan.



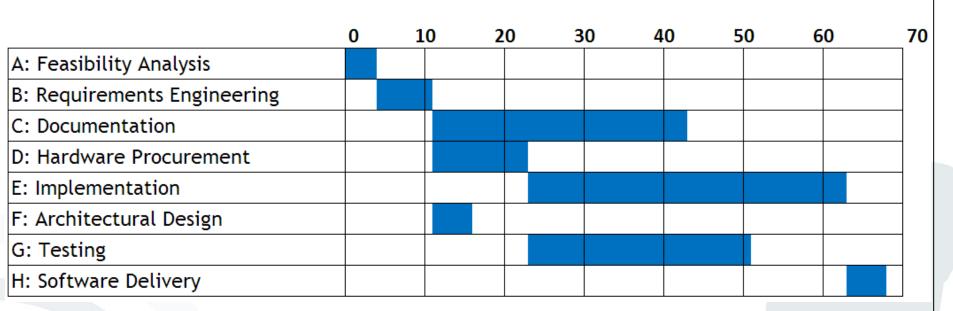
### **Excursion: Gantt Chart**







d) The project manager now asks you to develop a Gantt chart based on the updated network plan.



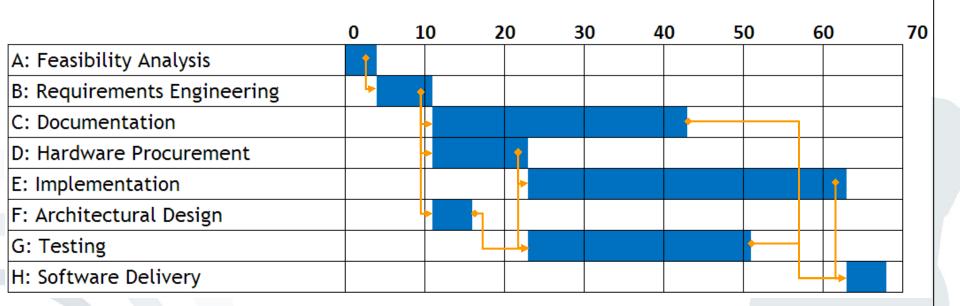


f) How could you improve the visualisation of Gantt charts?



f) How could you improve the visualisation of Gantt charts?

**Networked Gantt charts** visualize the dependencies between activities.







- Exercise 1: IT Project Management
- Exercise 2: IT Project Management
- Exercise 3: Network Plan and Gantt Chart
- Exercise 4: Software Development Process Models

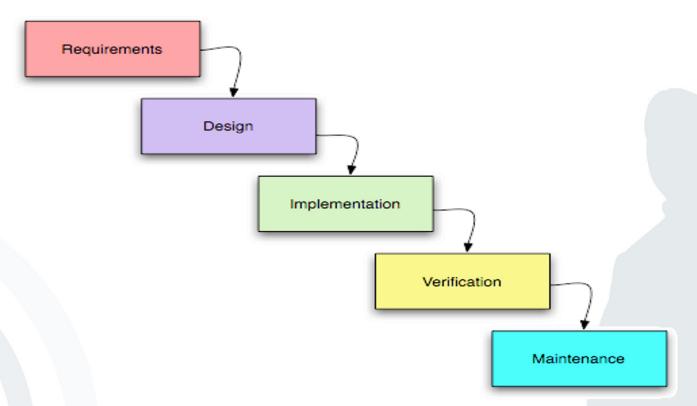


 Name and describe three software development process models and select one of them for the InstaMatch Service. Motivate your choice.



#### Waterfall model

- First described by Royce in 1970
- There seem to be at least as many versions as there are authorities - perhaps more



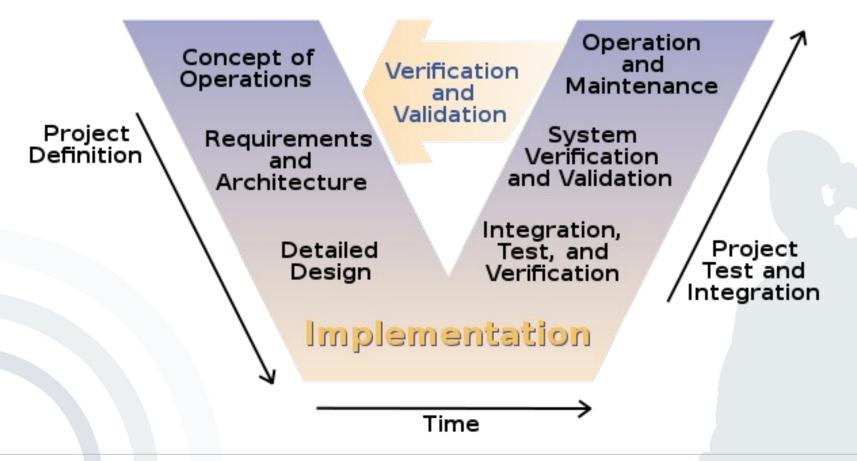


- One or more documents are produced after each phase and "signed off".
- Points to note:
  - "Water does not flow up".
    - it is difficult to change artifact produced in the previous phase.
  - This model should be used only when the requirements are well understood.
  - Reflects engineering practice.
  - Simple management model.



#### V-Model

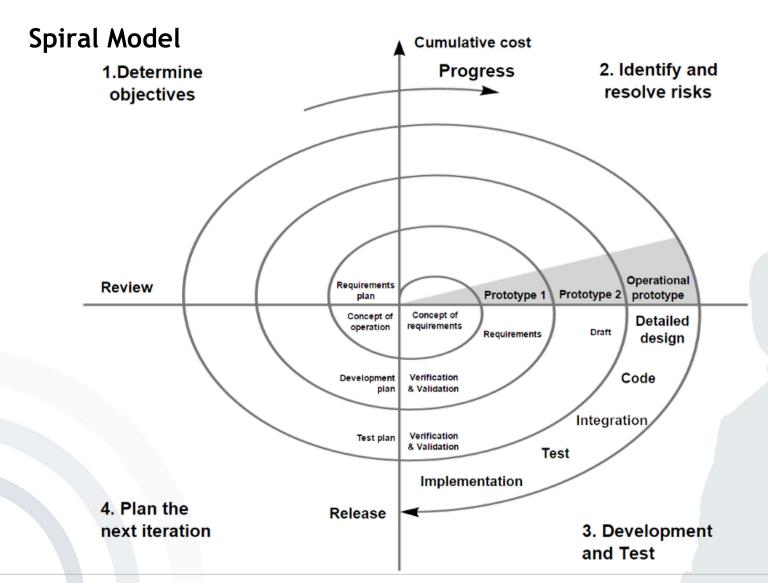
 Horizontal lines denote the information flow between activities at the same abstraction level.





- Similar to pure waterfall model but makes explicit the dependency between development and verification activities.
- The left half of the V represents development and the right half system validation.
- Note the requirements specification includes requirements elicitation and analysis.





31



- Basic Concept
  - Develop an initial implementation, demonstrate it to user, get feedback and refine it until an adequate system has been produced.
- Advantages
  - Estimates for budget, schedule, etc. become more realistic as work progresses
- Disadvantages
  - Requires expertise in risk evaluation and mitigation
  - Appropriate only for large systems



 Process model proposal for the InstaMatch® Service: V-Model

### Motivation

- The InstaMatch® system is a complex system. The V-model was designed for complex systems.
- The V-model makes explicit the dependency between development and validation and allows to jump back to earlier development phases.



# Open Questions?