

Lecture 3
Access Control



Information & Communication Security (WS 14/15)

Prof. Dr. Kai Rannenberg

Deutsche Telekom Chair of Mobile Business & Multilateral Security Goethe-University Frankfurt a. M.





- Introduction
- Access attributes
- Access control matrix
- Security models
  - Bell-LaPadula
  - Chinese wall
  - Role based access control

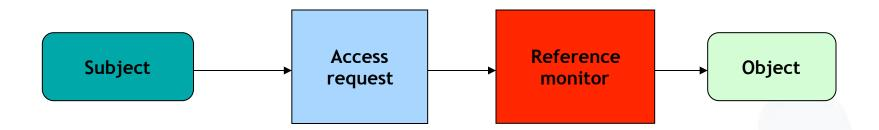


#### Subjects and Objects

- There is an active subject accessing a passive object with some specific access operation, while a reference monitor grants or denies access.
- Typical subjects are users and processes.
- Typical objects are files or resources.
- Depending on circumstances, an entity can be a subject in one access request and an object in another.



#### **Access Control Model**







Subjects and objects present two options for focusing control:

- You can either specify what a subject is allowed to do,
- Or what may be done with an object.





- Introduction
- Access attributes
- Access control matrix
- Security models
  - Bell-LaPadula
  - Chinese wall
  - Role based access control

# Modes Access Modes business (in the original Bell-LaPadula model)

 On the most elementary level, a subject may observe or alter an object.

- Observe: to look at the contents of an object
- Alter: to change the contents of an object
- Usually a richer set of access operations will be used.

[BLP76, page 10; Go99]



### Access Rights and Access Attributes (in the original Bell-LaPadula model)

	Execute	Append	Read	Write
Observe			X	X
Alter		X		X
				Mobile 5

[BLP76, page 10ff; Go99]





- Usually files can be opened for read or write access.
- This way the operating system can avoid potential conflicts like two users trying to write the same file.
- Write access usually includes read access.



## Access Rights and Access Attributes (in the original Bell-LaPadula model)

- Few systems implement the append function.
- However, sometimes the append function could be useful.
  - Example: Log files
  - A process writing to a log file has no need to and probably should not be able to read its contents.
- Operating systems can use files without opening them at all. Therefore, the execute right does not include the observer or alter mode:
  - Example: Cryptographic engine holding a master key in a special tamper-resistant register, so that the key can be invoked without being read.



#### Example: Unix

The Unix operating system expresses access control policies in terms of three operations:

• Read: reading from a file

• Write: writing to a file

• Execute: executing a (program) file

#### Note:

- Write access does <u>not</u> include read access.
- "Execute" does not match the Bell-LaPadula definition of "Execute".



#### Example: Unix

When applied to a directory, the access operations have the following meaning:

• **Read:** list directory contents

• Write: create or rename a

file in the directory

• *Execute*: search the directory

 Unix controls who can create and delete files by controlling write access to the file's directory.



#### Example: Windows NT

- Windows NT (and the following versions) use the New Technology File System (NTFS) as the basis for access control.
- NTFS uses the following permissions:
  - Read
  - Write
  - Execute
  - Delete
  - Change permission
  - Change ownership
- NTFS does not rely on operations on directories to handle deletion of files or change of access rights.



- The owner of a resource decrees who is allowed to have access.
- Most operating systems support the concept of ownership of a resource.
- They consider ownership when making access control decisions.
- They may include operations to change the ownership of a resource.





- Introduction
- Access attributes
- Access control matrix
- Security models
  - Bell-LaPadula
  - Chinese wall
  - Role based access control





 Access rights can be defined individually for each combination of subject and object.

- Therefore, we have:
  - a set S of subjects,
  - a set O of objects,
  - a set A of access operations.



#### **Access Control Matrix**

 Access rights are defined quite simply in the form of an access control matrix (M).

$$M=(M_{so})_{s\in S, o\in O}$$
 with  $M_{so}\subset A$ 

The entry M<sub>so</sub> specifies the set of access operations subject s may perform on object o.



#### Access Control Matrix - Example

<b>Object Subject</b>	bob.doc	edit.exe	fun.exe
Alice		{execute}	{execute, read}
Bob	{read, write}	{execute}	{execute, read, write}



- Access rights can be kept with the subjects or with the objects.
- In the first case every subject is given a capability.
- A capability is an unforgeable token that specifies this subject's access rights.



### Capabilities Example

• Alice's capability: edit.exe: execute; fun.exe: execute, read

Bob's capability: bob.doc: read, write;

edit.exe: execute;

fun.exe: execute, read, write



- Complexity of security management by capabilities is very high.
- Operating systems are traditionally oriented towards managing objects.
- It is difficult to get an overview of who has permission to access a given object.
- It is very difficult to revoke a capability.



#### Access Control Lists (ACL)

- An access control list stores the access rights to an object with the object itself.
- Access rights of previous example:

bob.doc Bob: read, write

edit.exe Alice: execute;

Bob: execute

fun.exe Alice: execute, read;

Bob: execute,

read, write

[Go99]





- Introduction
- Access attributes
- Access control matrix
- Security models
  - Bell-LaPadula
  - Chinese wall
  - Role based access control





- Security models are an important concept in the design and analysis of secure systems.
- They capture the security policy that should be enforced by the system.
- Security models capture policies for confidentiality and for integrity.
- Some models apply to environments where policies are static (Bell-LaPadula).
- Others consider dynamic changes of access rights (Chinese Wall).





- Introduction
- Access attributes
- Access control matrix
- Security models
  - Bell-LaPadula
  - Chinese wall
  - Role based access control



- Bell-LaPadula (BLP) is probably the most famous of the security models.
- It was developed by Bell and LaPadula at the time of the first concerted efforts to design secure multi-user operating systems.
- It captures the confidentiality aspects of access control.
- Access permissions are defined both through an access control matrix and through security levels.



- Security policies prevent information flowing downwards from a high security level to a low security level.
- These policies are commonly referred to as multi level security.
- BLP only considers the information flow that occurs when a subject observes or alters an object.





- We have:
  - A set of subjects S;
  - A set of objects O;
  - The set of access operationsA={execute, read, append, write};

Access rights and access attributes (cf. [BLP76, page 10ff]):

execute: no observe, no alter

•read: observe, no alter

append: no observe, alter

write: observe, alter

A set L of security levels with a partial ordering
 ≤.



#### Security Levels Example

TOP SECRET **Personnel Files** Tamara, Thomas **SECRET** Sally, Samuel **Electronic Mail Files** CONFIDENTIAL Claire, Clarence **Activity Log Files UNCLASSIFIED Telephone List Files** Ursula, Ulf

[Bi05]



#### Simple Security Property (SS Property):

- "No read up" rule
- s can read o if and only if
  - $l_o \leq l_s$  and
  - s has discretionary read access to o.

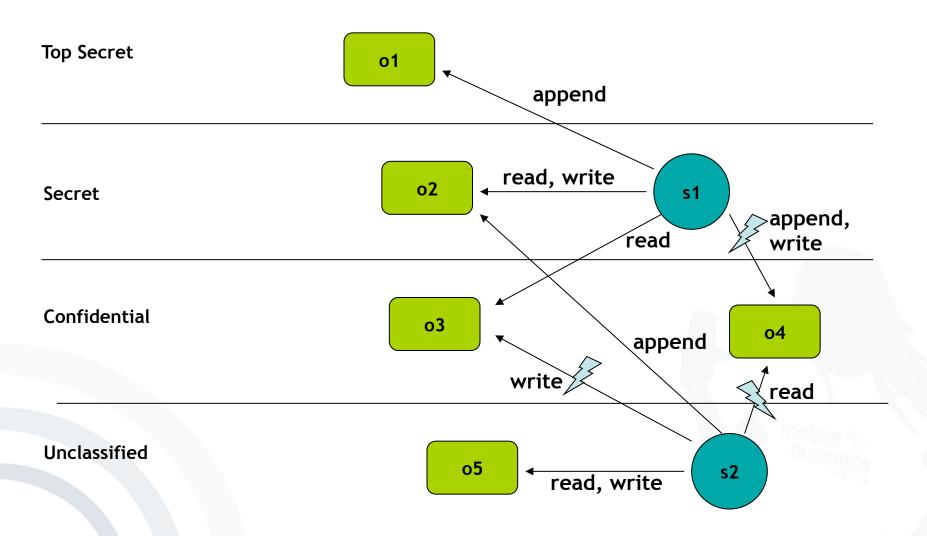
#### \* Property (Star Property):

- "No write down" rule
- s can write o if and only if
  - $l_s \leq l_o$  and
  - s has discretionary write access to o.

[Bi05]



#### Example





#### **Basic Security Theorem**

• If all state transitions in the system are secure and if the initial state of the system is secure, then every subsequent state will also be secure, no matter which inputs occur.



#### **BLP** with Categories

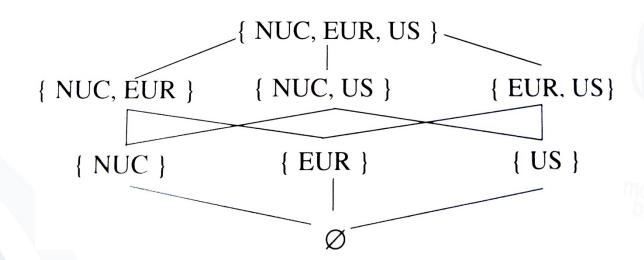
 Expanding the model by adding "Categories" to each security classification makes it richer and more powerful.

- The categories arise from the "need to know" principle:
  - No subject should be able to read objects unless reading them is necessary for that subject to perform its functions.



#### Categories Example

 If the categories are NUC, EUR and US, the sets of categories form a lattice under the operation ⊆ (subset).







- The security level  $(L_A, C_A)$  dominates (**dom**) the security level  $(L_B, C_B)$  if and only if
  - $L_B \leq L_A$  and
  - $C_B \subseteq C_A$ .
- Simple Security Property (SS Property):
   s can read o if and only if
  - s dom o and
  - s has discretionary read access to o.
- \* Property (Star Property):
   s can write to o if and only if
  - o dom s and
  - s has discretionary write access to o.





- George is cleared into security level (SECRET, {NUC, EUR}).
- DocA is classified as (CONFIDENTIAL, {NUC}).
- DocB is classified as (SECRET, {EUR, US}).
- DocC is classified as (SECRET, {EUR}).

George can read DocA and DocC but not DocB.



# Basic Security Theorem (revisited)

• If all state transitions in the system are secure and if the initial state of the system is secure, then every subsequent state will also be secure, no matter which inputs occur.





- Introduction
- Access attributes
- Access control matrix
- Security models
  - Bell-LaPadula
  - Chinese wall
  - Role based access control



#### Chinese Wall Model

- The Chinese Wall (CW) model is a model of a security policy that refers equally to confidentiality and integrity.
- It describes policies that involve a conflict of interest in business.
- The environment of a stock exchange or investment house is the most natural environment for this model.
- In this context, the goal of the model is to prevent a conflict of interest in which a trader represents two clients.



- The *objects* of the database are items of information related to a company.
- A company dataset (CD) contains objects related to a single company.
- A conflict of interest (COI) class contains the datasets of companies in competition.



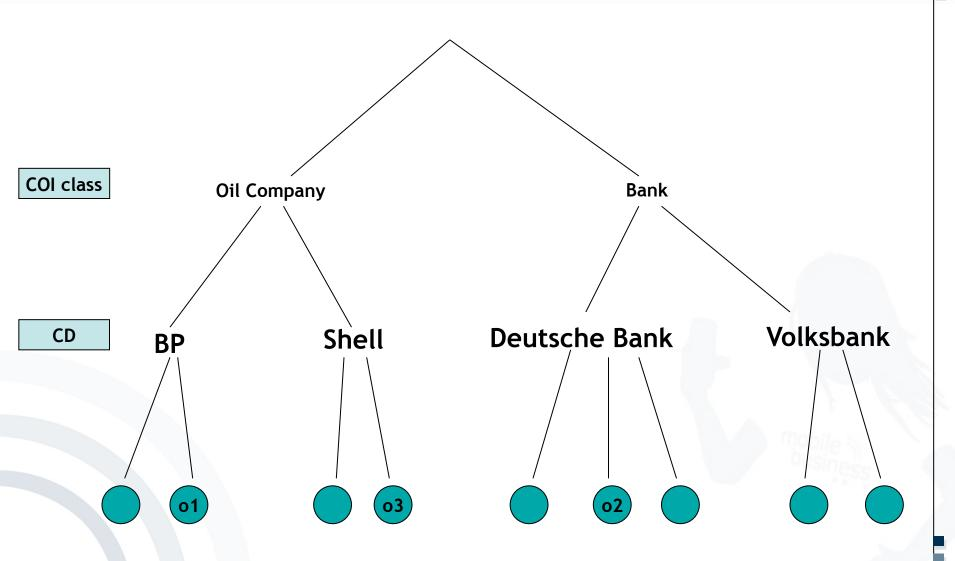
### **CW** - Simple Security Condition

- s can read o if and only if any of the following holds:
  - 1. There is an object o' such that s has accessed o' and CD(o') = CD(o).
  - 2. For all objects o', o'∈ PR(s)=> COI(o') ≠ COI(o)
  - 3. o is a sanitized object.

PR(s) are the files already opened by s.

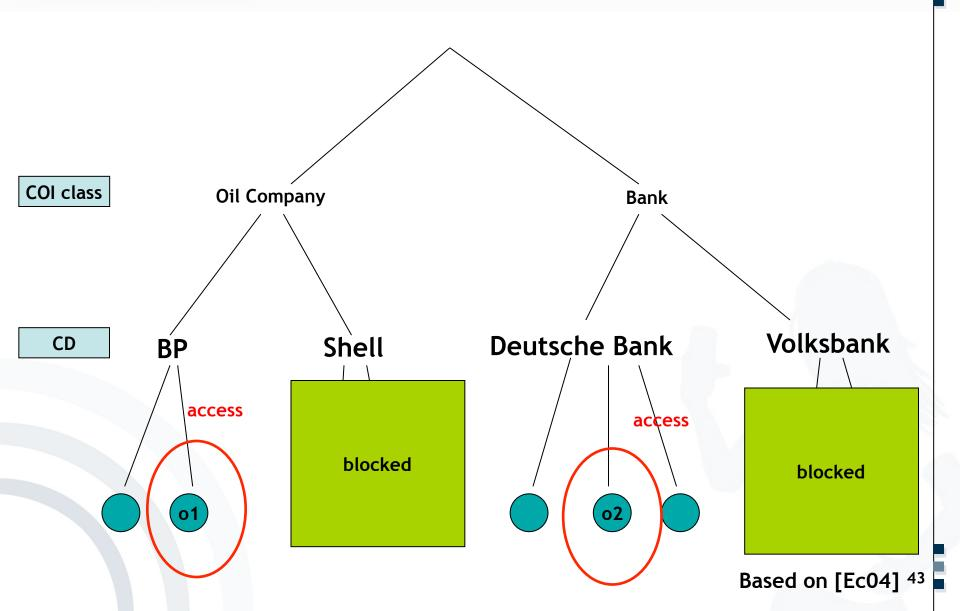


### Example





### Example







- Introduction
- Access attributes
- Access control matrix
- Security models
  - Bell LaPadula
  - Chinese wall
  - Role based access control



#### Role Based Access Control

 The ability or need, to access information may depend on one 's job functions.

 This suggests associating access with the particular job of the user.





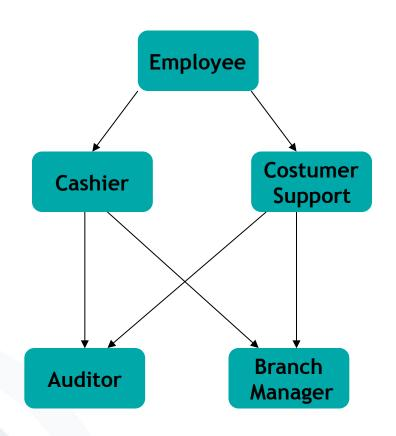
- A role is a collection of job functions. Each role r is authorized to perform one or more transactions. The set of authorized transactions for r is written trans(r).
- The active role of a subject *s*, written *actr(s)*, is the role that *s* is currently performing.
- The authorized roles of a subject s, written authr(s), is the set of roles that s is authorized to assume.
- The predicate canexec(s,t) is true if and only if the subject s can execute the transactions t at the current time.



- If a subject can execute at least one transaction, then the subject has an active role.
  - This binds the notion of execution of a transaction to the role rather than to the user.
- The subject must be authorized to assume its active role.
  - It cannot assume an unauthorized role.
- A subject cannot execute a transaction for which its current role is not authorized.



## Example: Bank



Customer

role

R1→R2, R2 has also the rights of R1





- [BLP76] David Elliott Bell, Len La Padula. Secure Computer System: Unified Exposition and Multics Interpretation, ESD-TR-75-306, 1976; http:// csrc.nist.gov/publications/history/bell76.pdf
- [BiO5] Matt Bishop. Introduction to Computer Security. Boston: Addison Wesley, 2005. pp. 27-35, 62-69, 83-87, 92-94
- [Ec04] Claudia Eckert. IT-Sicherheit. München, Wien: Oldenbourg, 2004
- [Go99] Dieter Gollmann. Computer Security.
   Chichester, New York, Weinheim, Brisbane, Singapore,
   Toronto: John Wiley & Sons, 1999. pp. 30-54