

Assignment 3:

Access Control



Information and Communications Security (WS 2018/19)

Prof. Dr. Kai Rannenberg

Christopher Schmitz, M.Sc.

Deutsche Telekom Chair of Mobile Business & Multilateral Security Johann Wolfgang Goethe University Frankfurt a. M. www.m-chair.de



Exercise 2: Access Control Lists and Capability Lists

Exercise 3: Bell-LaPadula Model

Exercise 4: Role Based Access Control

Exercise 5: Chinese Wall Model



Alice can read file X, can append to file Y, and can write to file Z. Bob can append to file X, can write to file Y, and cannot access file Z.

Write the access control matrix M that specifies the described set of access rights for subjects Alice and Bob to objects file X, file Y and file Z.





Alice can read file X, can append to file Y, and can write to file Z. Bob can append to file X, can write to file Y, and cannot access file Z.

| | file X | file Y | file Z |
|-------|----------|----------|---------|
| Alice | {read} | {append} | {write} |
| Bob | {append} | {write} | {} |



Exercise 2: Access Control Lists and Capability Lists

Exercise 3: Bell-LaPadula Model

Exercise 4: Role Based Access Control

Exercise 5: Chinese Wall Model





2 a) What are the basic differences between **access control lists** (ACL) and **capability lists** (CLists)? Compare these approaches in terms of revocation of a user's access to a particular set of files.

- Capability lists are subject-focused:
 - For each subject, there is a list of objects
- Access control lists are object-focused.
 - For each object, there is a list of subjects
- → Therefore, a user's access right to a particular file can easily be revoked when capability lists are used





2 b) Write a set of access control lists for the situation given in exercise 1.

| | file X | file Y | file Z |
|-------|----------|----------|---------|
| Alice | {read} | {append} | {write} |
| Bob | {append} | {write} | {} |

• ACL(file X) = Alice: {read}, Bob: {append}

• ACL(file Y) = Alice: {append}, Bob: {write}

ACL(file Z) = Alice: {write}, Bob: {}





2 c) Write a set of **capability lists** for the situation given in exercise 1.

| | file X | file Y | file Z |
|-------|----------|----------|---------|
| Alice | {read} | {append} | {write} |
| Bob | {append} | {write} | {} |

- CList(Alice) = file X: {read}, file Y: {append}, file Z: {write}
- CList(Bob) = file X: {append}, file Y: {write}, file Z: {}



Exercise 2: Access Control Lists and Capability Lists

Exercise 3: Bell-LaPadula Model

Exercise 4: Role Based Access Control

Exercise 5: Chinese Wall Model



Exercise 3: Bell-LaPadula Model

Given the access rights defined in exercise 1, the subject's security levels are

L_{Alice} = Confidential and

 L_{Bob} = Secret,

the object's security levels are

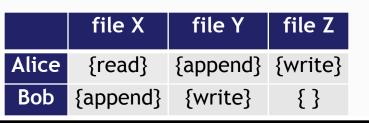
 $L_{file X}$ = Unclassified,

 $L_{\text{file Y}} = \text{Secret},$

 $L_{file Z}$ = Top Secret.

(Top Secret > Secret > Confidential > Unclassified)

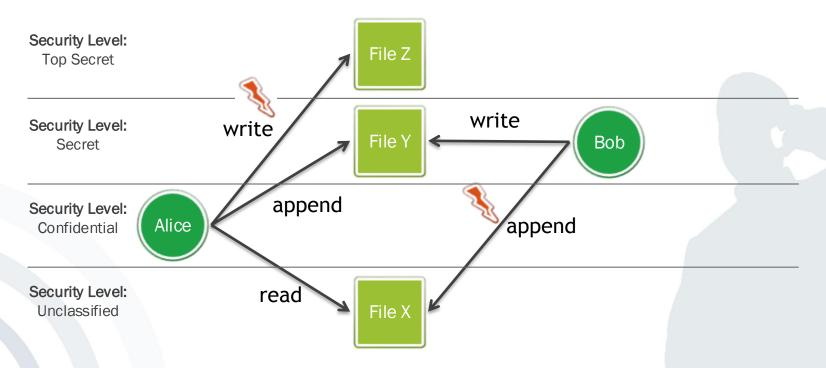




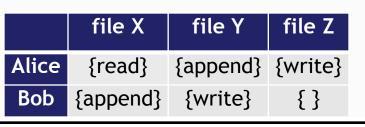
Subjects' Level: L_{Alice} = Confidential, L_{Bob} = Secret

Objects 'Level: $L_{file\ X}$ = Unclassified, $L_{file\ Y}$ = Secret, $L_{file\ Z}$ = Top Secret

3 a) Draw a Bell-LaPadula model which visualizes the access rights defined in access control matrix M.







Subjects' Level: L_{Alice} = Confidential, L_{Bob} = Secret

Objects 'Level: $L_{file\ X}$ = Unclassified, $L_{file\ Y}$ = Secret, $L_{file\ Z}$ = Top Secret

3 b) Which of the following actions are allowed? Explain and justify your answer.

- 1. Alice reads file X
- 2. Alice reads file Y
- 3. Bob appends to file X
- 4. Bob appends to file Z



| | file X | file Y | file Z |
|-------|----------|----------|---------|
| Alice | {read} | {append} | {write} |
| Bob | {append} | {write} | {} |

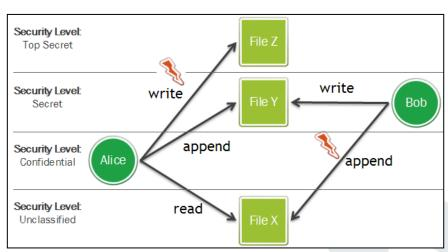
Subjects' Level: L_{Alice} = Confidential, L_{Bob} = Secret

Objects 'Level: $L_{file\ X}$ = Unclassified, $L_{file\ Y}$ = Secret, $L_{file\ Z}$ = Top Secret

1. Alice reads file X

Access Control Matrix:

| | file X | file Y | file Z |
|-------|----------|----------|---------|
| Alice | {read} | {append} | {write} |
| Bob | {append} | {write} | {} |



Condition: read \in M(Alice, file X) \rightarrow \checkmark

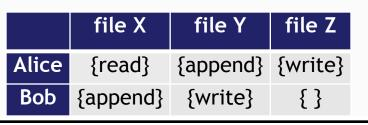
Security Levels:

Condition: $L_{Alice} \ge L_{file X} \rightarrow \checkmark$

 L_{Alice} = Confidential, $L_{file X}$ = Unclassified

→ Grant access ✓





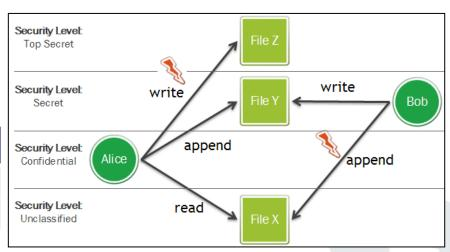
Subjects' Level: L_{Alice} = Confidential, L_{Bob} = Secret

Objects 'Level: $L_{file\ X}$ = Unclassified, $L_{file\ Y}$ = Secret, $L_{file\ Z}$ = Top Secret

2. Alice reads file Y

Access Control Matrix:

| | file X | file Y | file Z |
|-------|----------|----------|---------|
| Alice | {read} | {append} | {write} |
| Bob | {append} | {write} | {} |



Condition: read \in M(Alice, file Y) \rightarrow \times

Security Levels:

Condition: $L_{Alice} \ge L_{file Y} \rightarrow X$

 L_{Alice} = Confidential, $L_{file Y}$ = Secret

→ Deny access X



| | file X | file Y | file Z |
|-------|----------|----------|---------|
| Alice | {read} | {append} | {write} |
| Bob | {append} | {write} | {} |

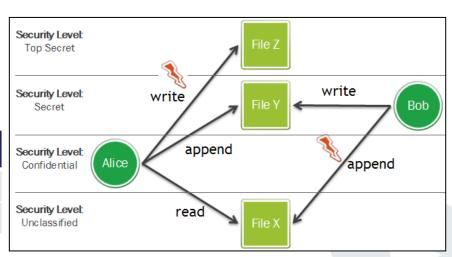
Subjects' Level: L_{Alice} = Confidential, L_{Bob} = Secret

Objects 'Level: $L_{file\ X}$ = Unclassified, $L_{file\ Y}$ = Secret, $L_{file\ Z}$ = Top Secret

3. Bob appends to file X

Access Control Matrix:

| | file X | file Y | file Z |
|-------|----------|----------|---------|
| Alice | {read} | {append} | {write} |
| Bob | {append} | {write} | {} |



Condition: append \in M(Bob, file X) \rightarrow \checkmark

Security Levels:

Condition: $L_{Bob} \leq L_{file X} \rightarrow X$

 L_{Bob} = Secret, $L_{file X}$ = Unclassified

→ Deny access X



| | file X | file Y | file Z |
|-------|----------|----------|---------|
| Alice | {read} | {append} | {write} |
| Bob | {append} | {write} | {} |

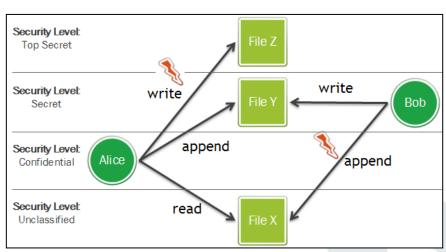
Subjects' Level: L_{Alice} = Confidential, L_{Bob} = Secret

Objects 'Level: $L_{file\ X}$ = Unclassified, $L_{file\ Y}$ = Secret, $L_{file\ Z}$ = Top Secret

4. Bob appends to file Z

Access Control Matrix:

| | file X | file Y | file Z |
|-------|----------|----------|---------|
| Alice | {read} | {append} | {write} |
| Bob | {append} | {write} | {} |



Condition: append \in M(Bob, file Z) \rightarrow \times

Security Levels:

Condition: $L_{Bob} \le L_{file\ Z} \rightarrow \checkmark$ $L_{Bob} = Secret, L_{file\ 7} = Top\ Secret$

→ Deny access X



Exercise 2: Access Control Lists and Capability Lists

Exercise 3: Bell-LaPadula Model

Exercise 4: Role Based Access Control

Exercise 5: Chinese Wall Model



Exercise 4: Role Based Access Control (RBAC)

Consider a simplified scenario in a bank and the concept of RBAC. In order to perform a change (transaction) on an account (to mandate deposits and withdrawals), a customer uses his card to authorize the transaction. He can do this by being registered in the bank in the role of a "client" by using a card reader. The account of this customer is then authorized for the duration of this session, and authorized subjects can perform changes to this account.





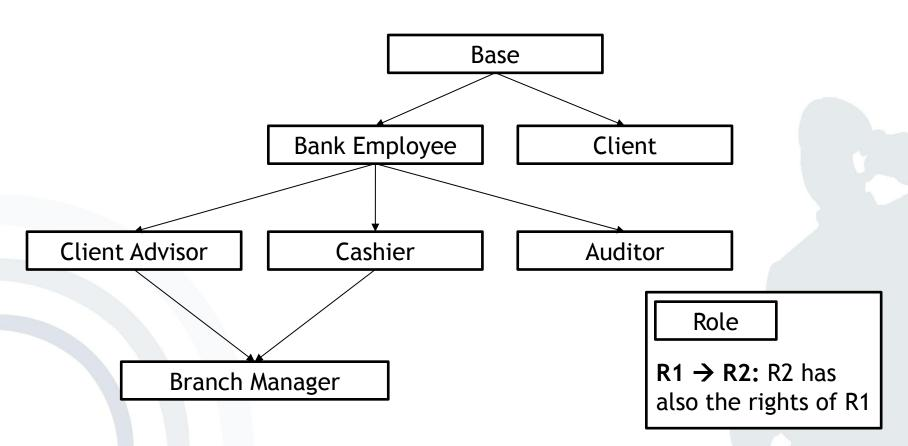
The following roles and rights are defined in this scenario:

| Role | Rights |
|----------------|--|
| Bank employee | Read all account data |
| Base | Read Terms of Use |
| Auditor | Perform audit |
| Branch Manager | Open and authorize account(s)' transactions (even without a chip card) |
| Cashier | Change an authorized account |
| Client Advisor | Open bank account |
| Client | Authorize own account |



Roles: Bank employee, Base, Auditor, Branch Manager, Cashier, Client Advisor, Client.

a) Draw an RBAC diagram for this scenario.







Roles: Bank employee, Base, Auditor, Branch Manager, Cashier, Client Advisor, Client.

- b) The subject cash machine (ATM) has the role cashier. Can it perform the following actions?
 - (1) Withdraw cash from an authorized account \rightarrow \checkmark
 - (2) Withdraw cash from an unauthorized account $\rightarrow x$
 - (3) Show account balance \rightarrow ?



Exercise 2: Access Control Lists and Capability Lists

Exercise 3: Bell-LaPadula Model

Exercise 4: Role Based Access Control

Exercise 5: Chinese Wall Model

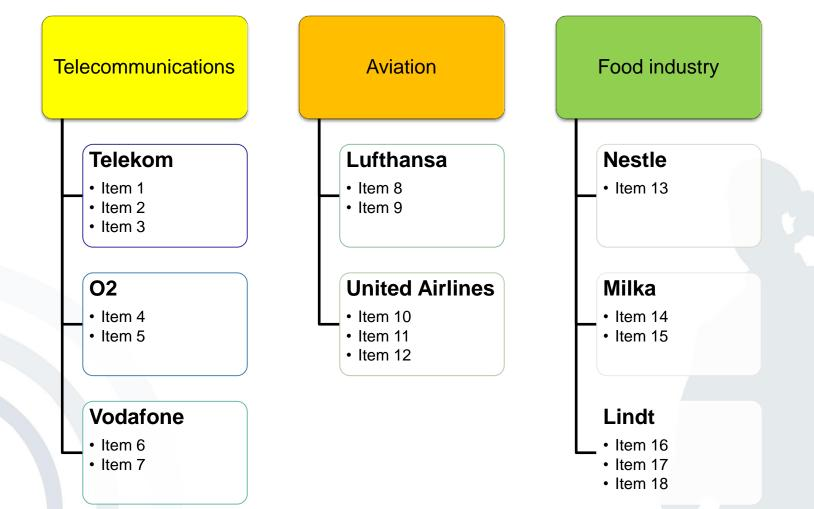


Exercise 5: Chinese Wall Model

Take the Chinese Wall Model and the COI classes for three different industries: telecommunications, aviation, and food industry.



a) Which COI classes do you have access to in the beginning?







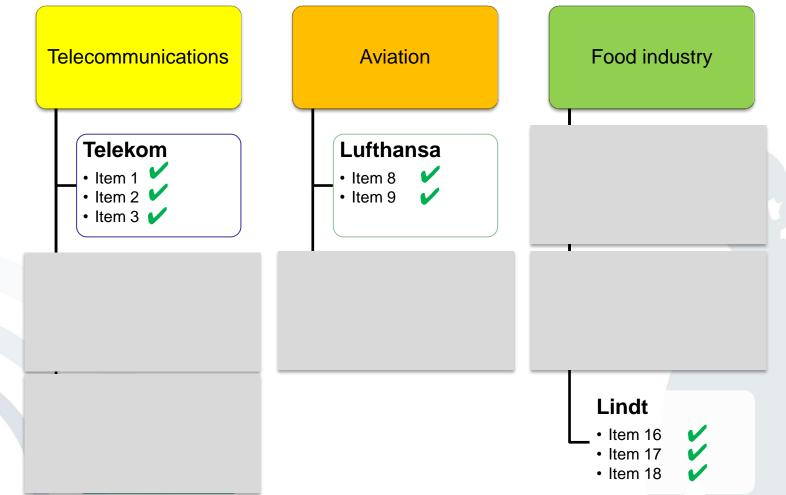
a) Which COI classes do you have access to in the beginning?







b) You are assigned to consult and given access to the company datasets of Telekom, Lufthansa, and Lindt. Which individual company files do you have access to now and which not?





Open Questions?